

Broader Regional Market Metrics(CTS)

New York Independent System Operator

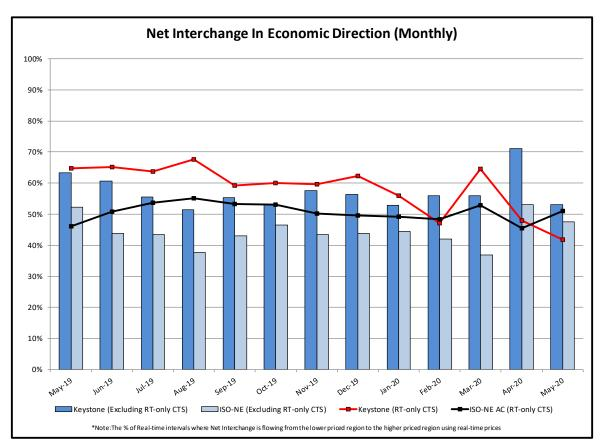
May 2020

Charts¹ Prepared by NYISO Market Operations – Market Validation

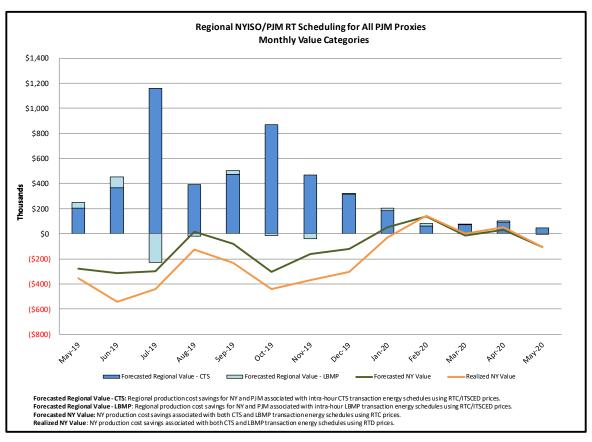
¹ All MW Values include the absolute sum of both imports + exports. Wheels have been excluded.

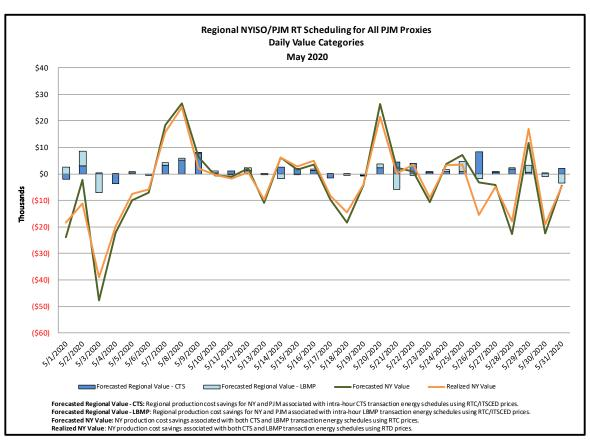
[&]quot;Forecasted Prices" refer to NYISO's RTC LBMP and RTO's LMP used in RTC. "Real-time Prices" refer to NYISO's RTD LBMP and RTO's Real-time LMP. Forecasted Prices are used during NYISO's RTC evaluation to schedule transactions. Real-time Prices are used to settle transactions. Price Spreads are always calculated as NYISO's LBMP minus RTO's LMP.



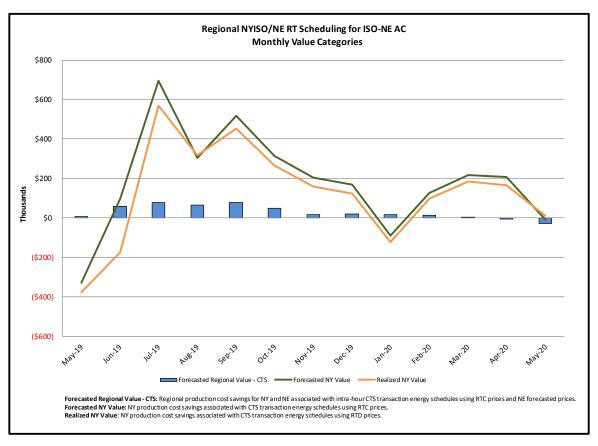


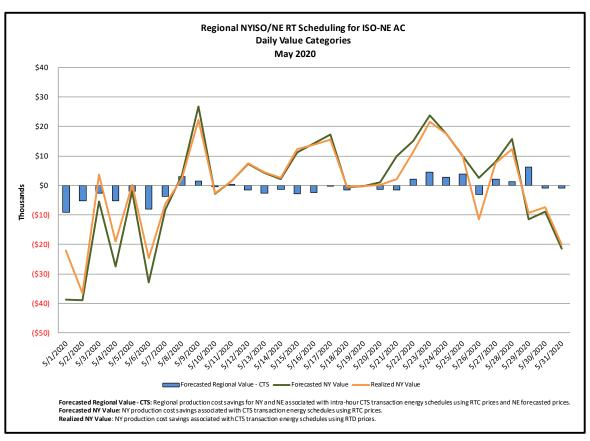














Regional NYISO RT Scheduling	
<u>Category</u>	<u>Description</u>
Forecasted Regional Value - CTS	Forecasted regional production cost savings from the intra-hour energy schedule changes ² on CTS bids (Intra-hour CTS Schedule Changes * [NY RTC LBMP – PJM or ISO-NE's Forecasted LMP]).
Forecasted Regional Value - LBMP	Forecasted regional production cost savings from the intra-hour energy schedule changes ² on LBMP bids (Intra-hour LBMP Schedule Changes * [NY RTC LBMP - PJM or ISO-NE's Forecasted LMP]).
— Forecasted NY Value	Forecasted NY production cost savings from the intra-hour energy schedule changes ² on CTS and LBMP bids (Total Intra-hour CTS & LBMP Schedule Changes * NY RTC LBMP).
Realized NY Value	Realized NY production cost savings from the intra-hour energy schedule changes ² on CTS and LBMP bids (Total Intra-hour CTS & LBMP Schedule Changes * NY RTD LBMP).

² Note: Schedule changes associated with manual Operator actions such as curtailments and/or transaction derates, and that have a significant impact (either positive or negative) to the above metrics, are generally excluded.



